

MONTHLY MEMBERSHIP PROGRESS REPORT

District 1 H

Results as of: 6/30/2017

(including transfers)

26 26

26

28

reinstated or transfers)

29

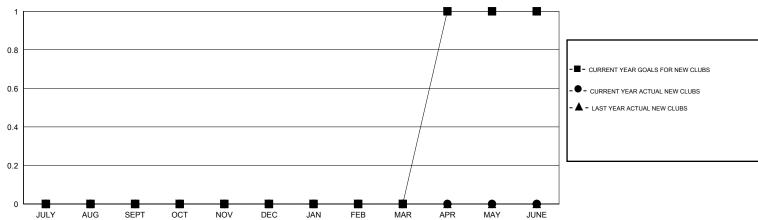
20 30

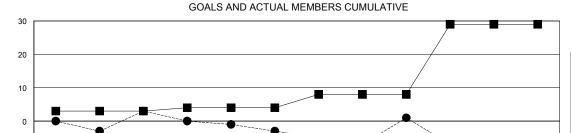
22



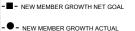
RESULTS FOR 2016-2017					RESULTS FOR			
QUARTER	NEW CLUB GOAL	NEW CLUBS	DROPPED CLUBS	QUARTER	NEW MEMBER GROWTH NET GOAL (not reinstated or transfers)	(
JULY/AUG/SEPT	0	0	0	JULY/AUG/SEPT	3			
OCT/NOV/DEC	0	0	0	OCT/NOV/DEC	1			
JAN/FEB/MAR	0	0	0	JAN/FEB/MAR	4			
APR/MAY/JUNE	1	0	0	APR/MAY/JUNE	21			

GOALS AND ACTUAL NEW CLUBS CUMULATIVE





DEC





	JULY	AUG	SEPT	001	NOV	DEC	JAN	FEB
DROPF	PED CLUI	BS: 0				31 CLUBS (ED 1 OR MO
DROPE	PED MEM	MBERS						
DECEAS	SED			2	1	CLICK HER	E FOR CU	MULATIVE
CLUB C	ANCELLEI	D		(0	MEMBERSH		
OTHER				8	5			
TOTAL				10	6			

31 CLUBS OF 42 ADDED 1 OR MORE	
NEW MEMBERS	

JAN

FEB

MAR

APR

MAY

JUNE

GENDER DISTRIBUTION		
MALE	872 (77.03%)	
FEMALE	260 (22.97%)	

TOTAL FAMILY UNIT MEMBERS
FAMILY MEMBERS PAYING HALF
DUES

-10

-20

-30

153

79